

WHY WEATHERBYS DEVELOPED THE ePASSPORT

- **✓** Easier, quicker and cheaper to use
- ✓ Available 24/7
- **✓** Secure from forgery
- ✓ GPS location
- **✓ CPH/All movements**
- ✓ Double-handed Changes of Ownership (e.g. DVLA)
- ✓ Pre-clearance for export/import
- **✓** Audit trail of transactions:
 - All transactions in real time
 - All transactions time stamped

- **✓** Reminders/Messaging e.g:
 - Vaccinations due
 - Registration for breeding
 - New ownership inc. post-racing
- **✓** Passport Add-ons/Upgrades
- **✓** On-line payment
- **✓** Public/Private Inter-operability
- ✓ No paper (and in the future no paper passports)
- ✓ 1 'Cradle2Grave' Platform


WEATHERBYS ePASSPORT APP

Every Thoroughbred in Britain & Ireland has a live ePassport

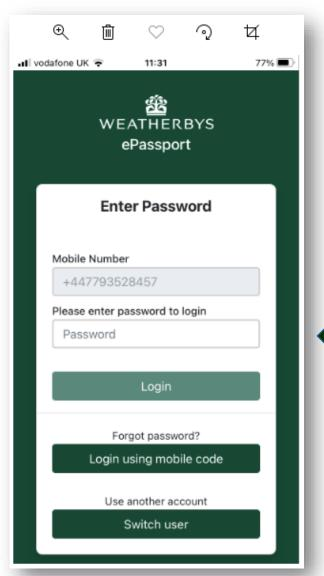




LOGIN TO WEATHERBYS ePASSPORT APP

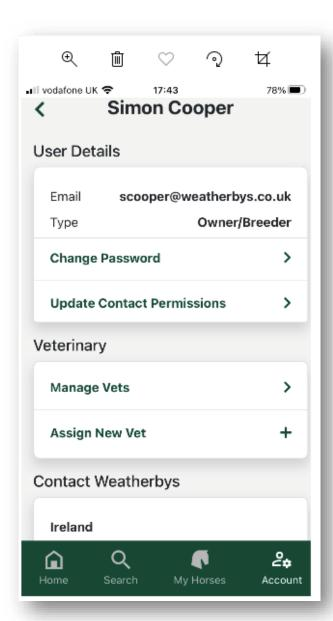


You will need to be verified by Weatherbys

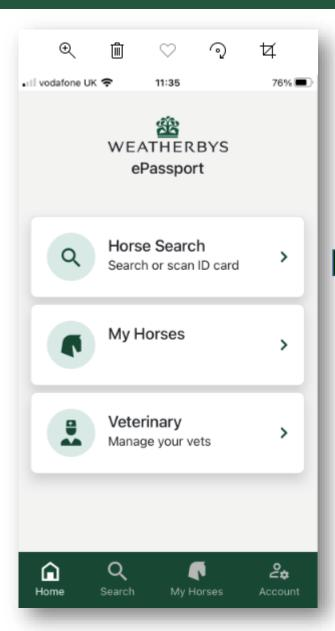


Then create your Password

CHANGING DETAILS & PERMISSIONS INCLUDING MANAGING VETS



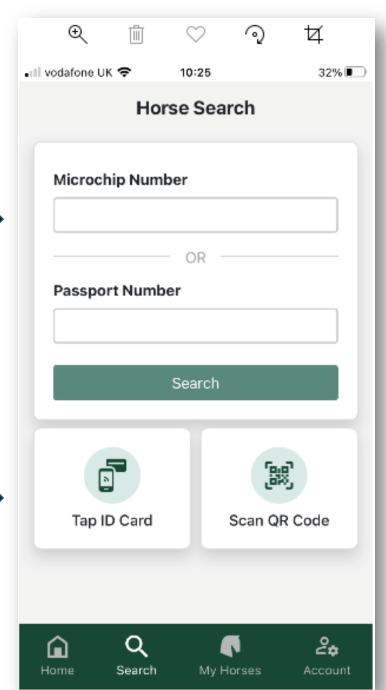
HORSE SEARCH – 4 OPTIONS



1. Type in **Microchip** Number or





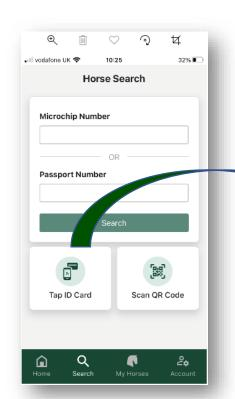







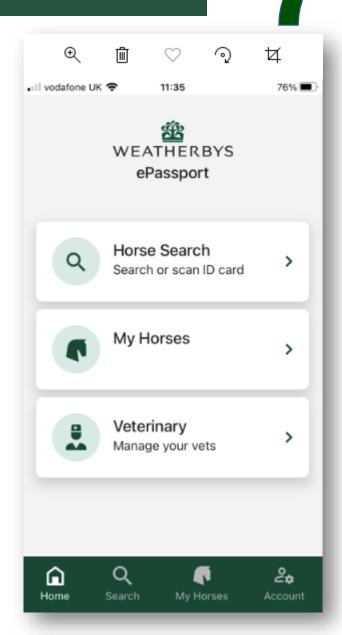
SMARTCARDS

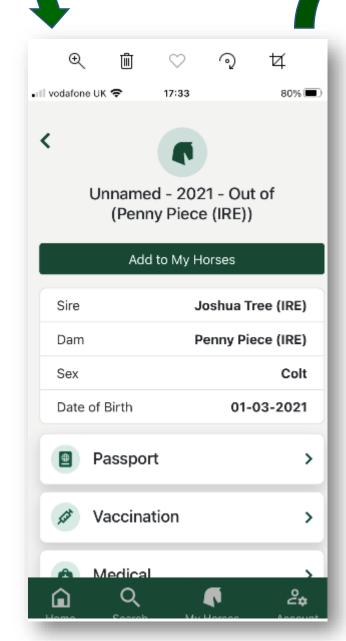
Smartcards issued to all 2021 Foals

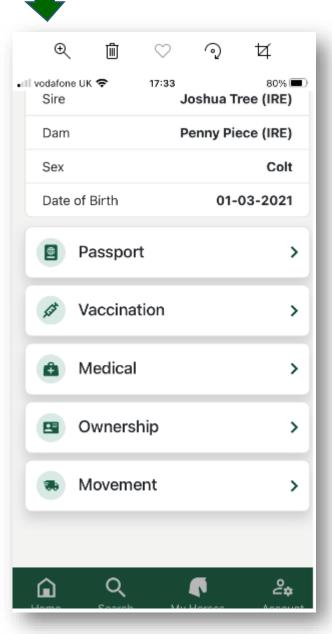




HORSE SEARCH



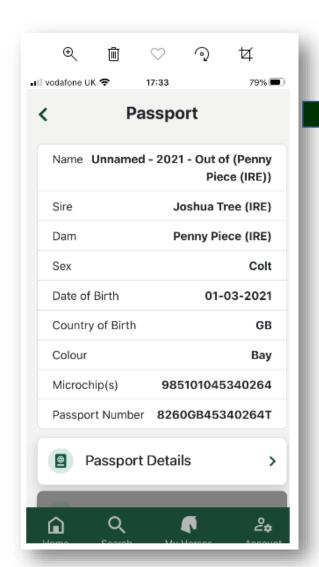


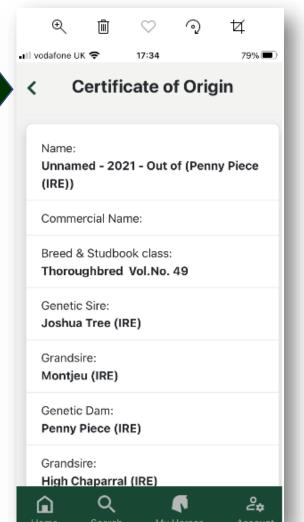


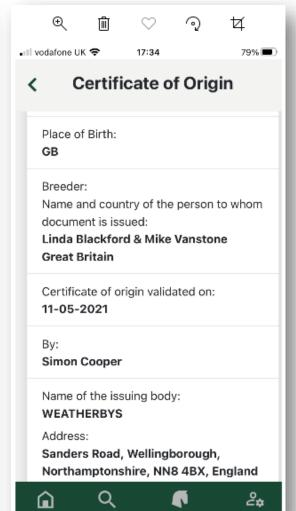
PASSPORT / ORIGIN CERT






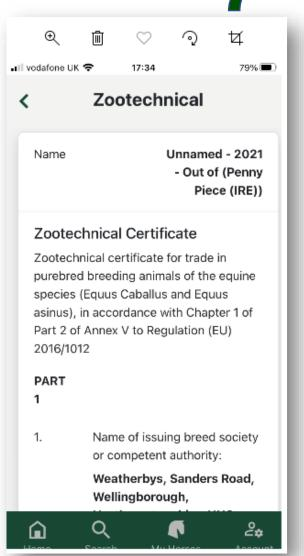


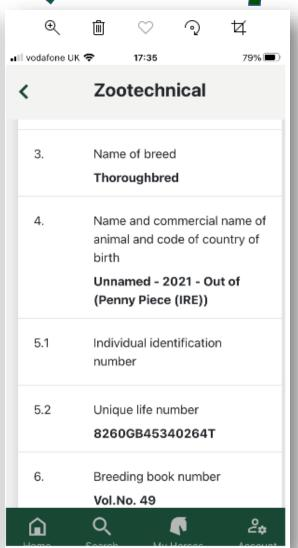


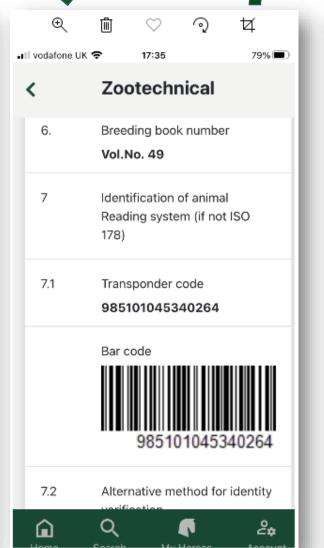


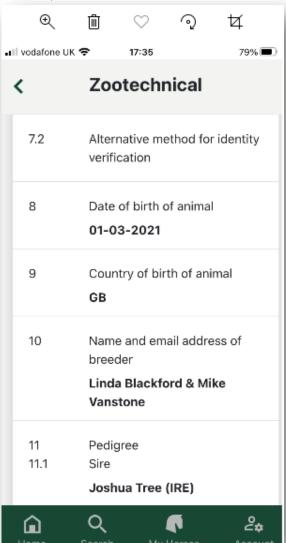


PASSPORT / ZOOTECHNICAL CERT - PART 1

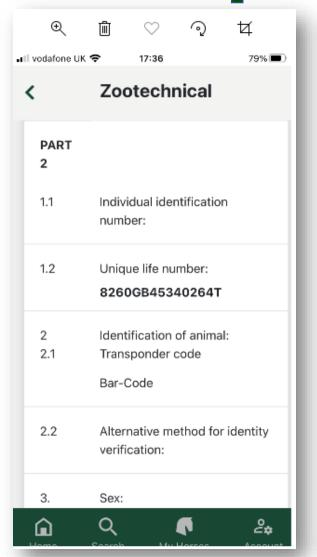


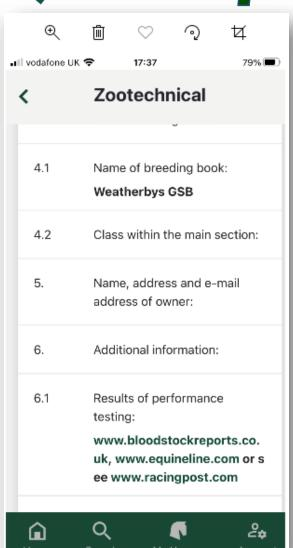


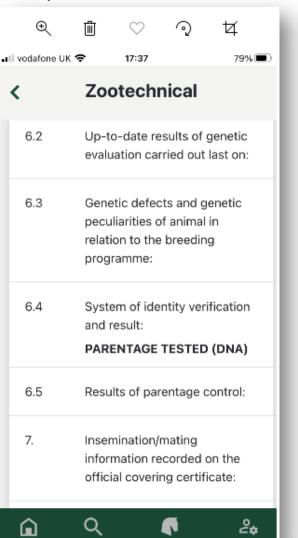


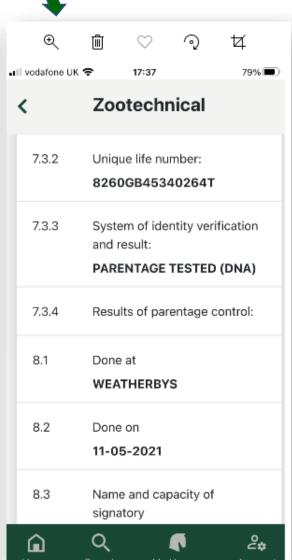


PASSPORT / ZOOTECHNICAL CERT - PART 2

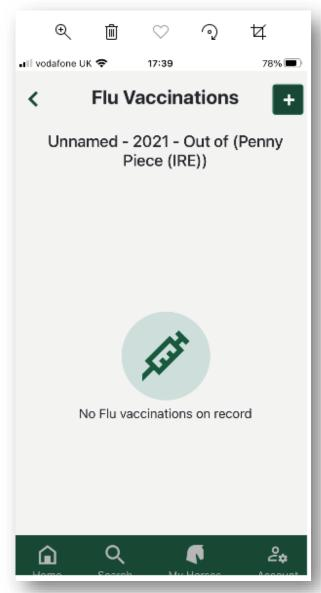








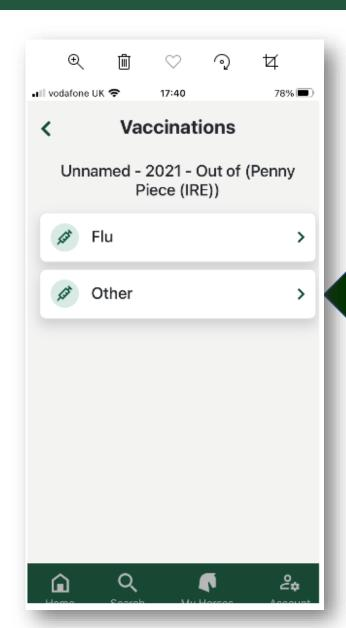
ADDING VACCINATIONS



Add Flu Vaccinations
here – has to be
Validated by
Nominated Vet

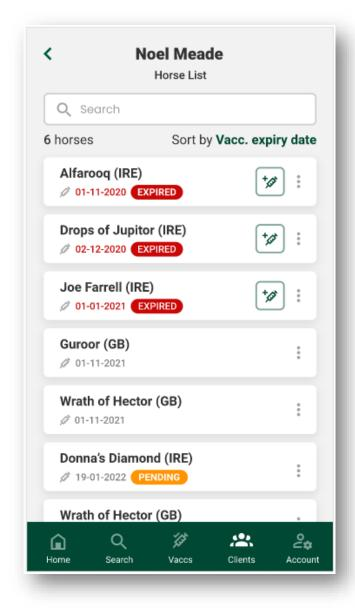
50,000 Horses-in-Training historical Vaccinations uploaded in 2020

Over 1,200 Trainers and 1,000 Vets have logins & permissions



■ Or add other
Vaccinations
(e.g. EHV) –
also has to be
Validated by
Nominated Vet

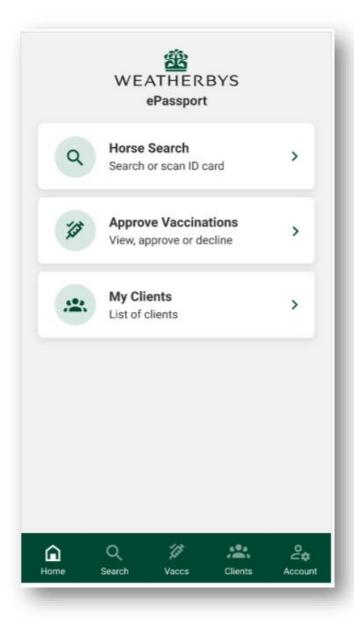
VACCINATION RECORDS / REMINDERS



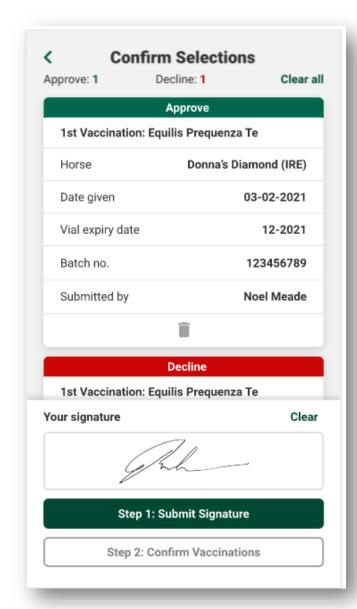


Facility for all Vaccinations to be pre-cleared (single or batch) before:

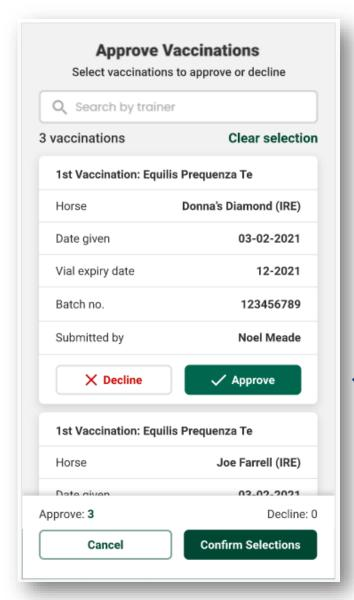
- 1. Racing (BHA & IHRB)
- 2. Breeding
- 3. Sales
- 4. Shipping



VET VALIDATION OF VACCINATIONS



Vet adds digital signature to validate



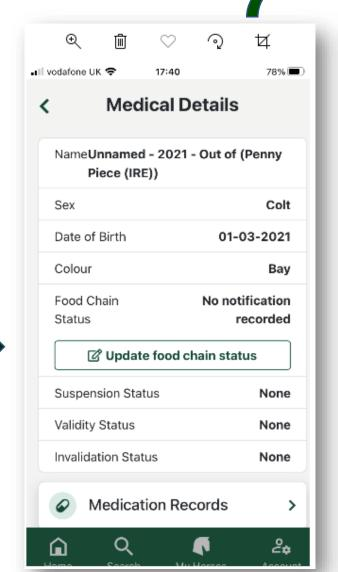
And then approves Vaccinations here and confirms selection(s) – single or batch

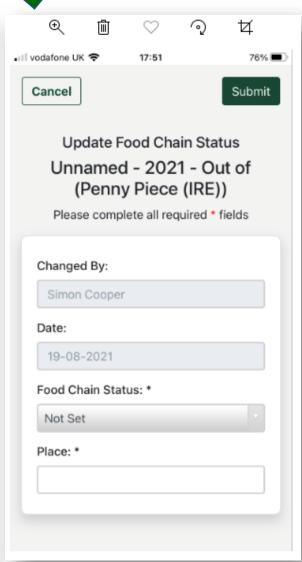
MEDICAL DETAILS & FOODCHAIN STATUS



Vet can update Foodchain Status

Vet can view/update Medications





DEATH NOTIFICATION



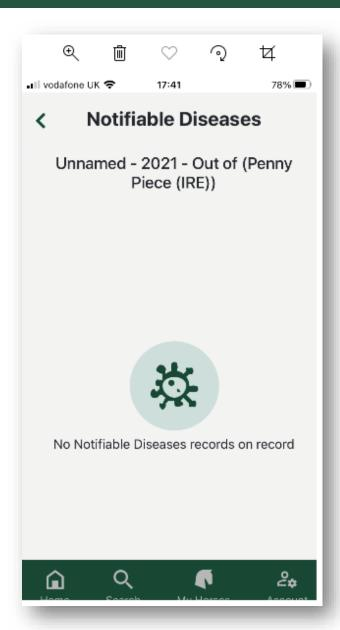


Death notification



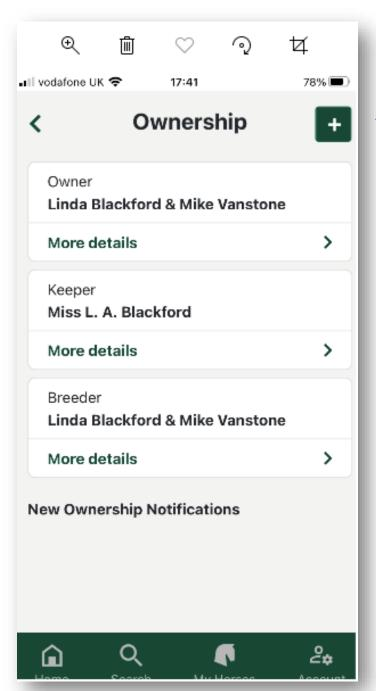
Law requires return of paper passport (while we have paper passports)

NOTIFIABLE DISEASES / LABORATORY REPORTS





OWNERSHIP



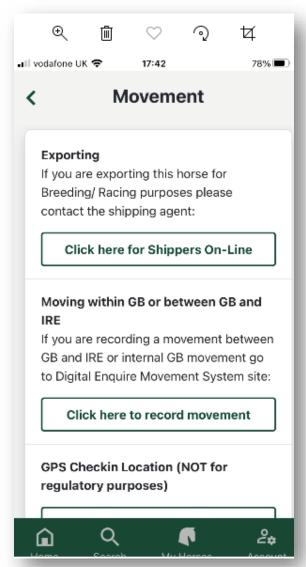


Change of Ownership

While the Paper Passport exists it must be sent to Weatherbys to be updated

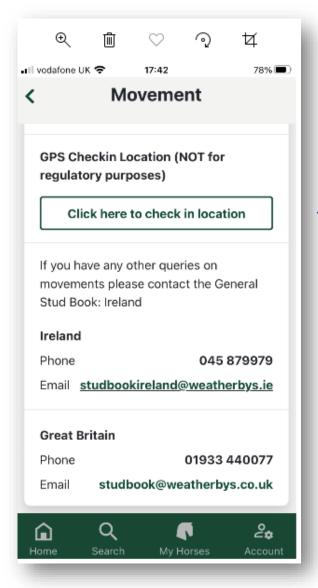


MOVEMENT











DIGITAL MOVEMENT FLOW

Customs officers, shippers, regulators and vets can check health status, medications and vaccination records, ownership, previous locations and future destinations for the horse online. With the option for preclearance in advance entry or exit from a specific holding or premises all information collected is visible in real time. The geo-location functionality provides key data for interrogation and restricts certain data for example, health certificates - to be viewed only as complete at border crossings on validation by the respective authorities.

STEP 6

At the Port notification is reconciled on behalf of Shipper / Keeper and Competent Authority and animal departs seamlessly using the digital **E-Passport**

STEP 5

Keeper / Shipper receives the Code 'green' to travel (on the **E-Passport** or the transport dashboard) and payment is processed via the **E-Passport** Keeper / shipper can edit (remove) animal in advance of travel

STEP 4

Competent Authority validates this notification via **E-Passport** and assigns INTRA certificate details This will sit 'pending' until the status approval is validated at the Port (time of departure)

STEP 1

Keeper / shipper selects animal for movement and selects Vet via **E-Passport** (Preauthorisation on the system)

STEP 2

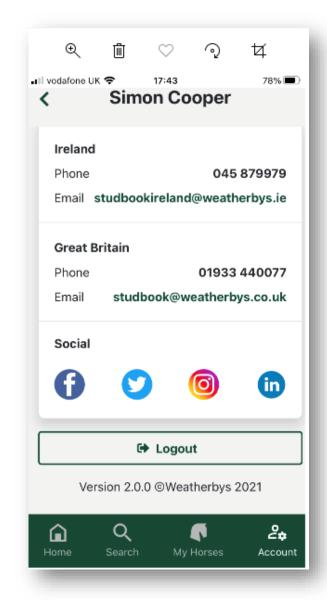
Vet receives notification of animal and proposed movement and the vet confirms health status (in accordance with the validation requirements set out by the Competent Authority / Animal Health Law) or schedules a call out to inspect the horse

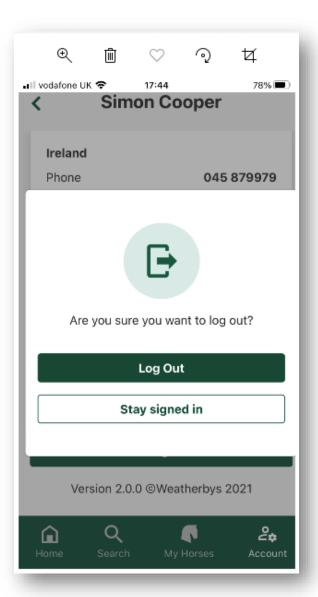
STEP 3

Vet approves the horse's health status and certifies this status on the **E-Passport** (and back-end system) and notification of this status is automatically pushed to the Competent Authority

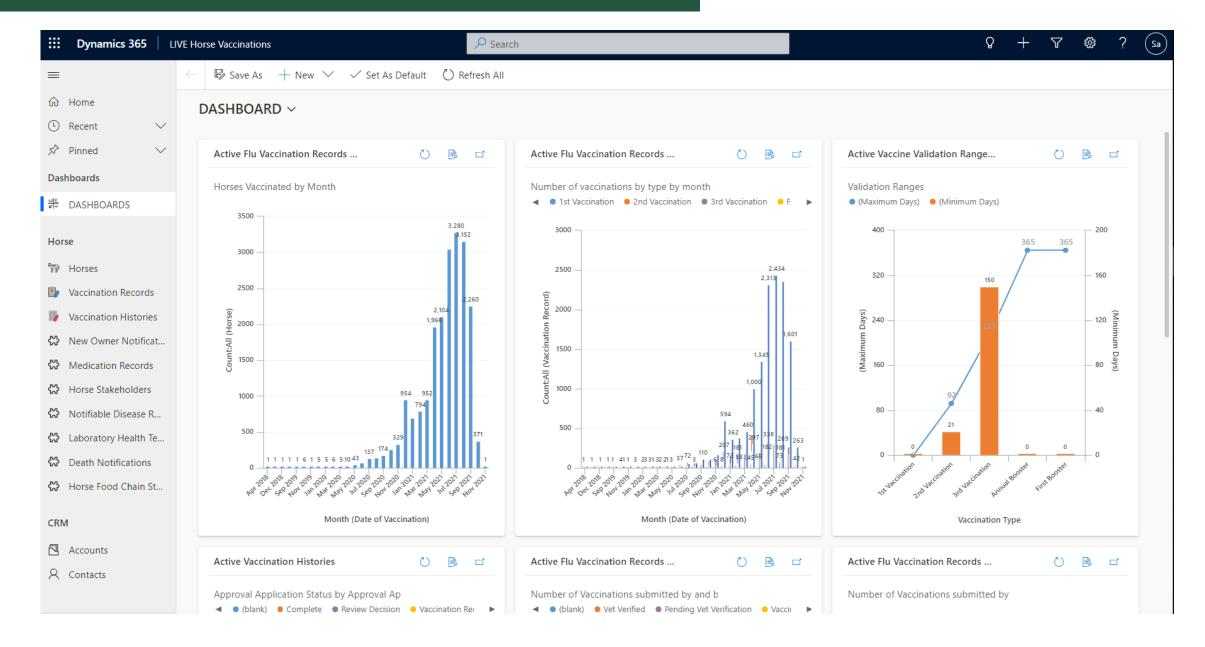


AND FINALLY...LOGGING OUT

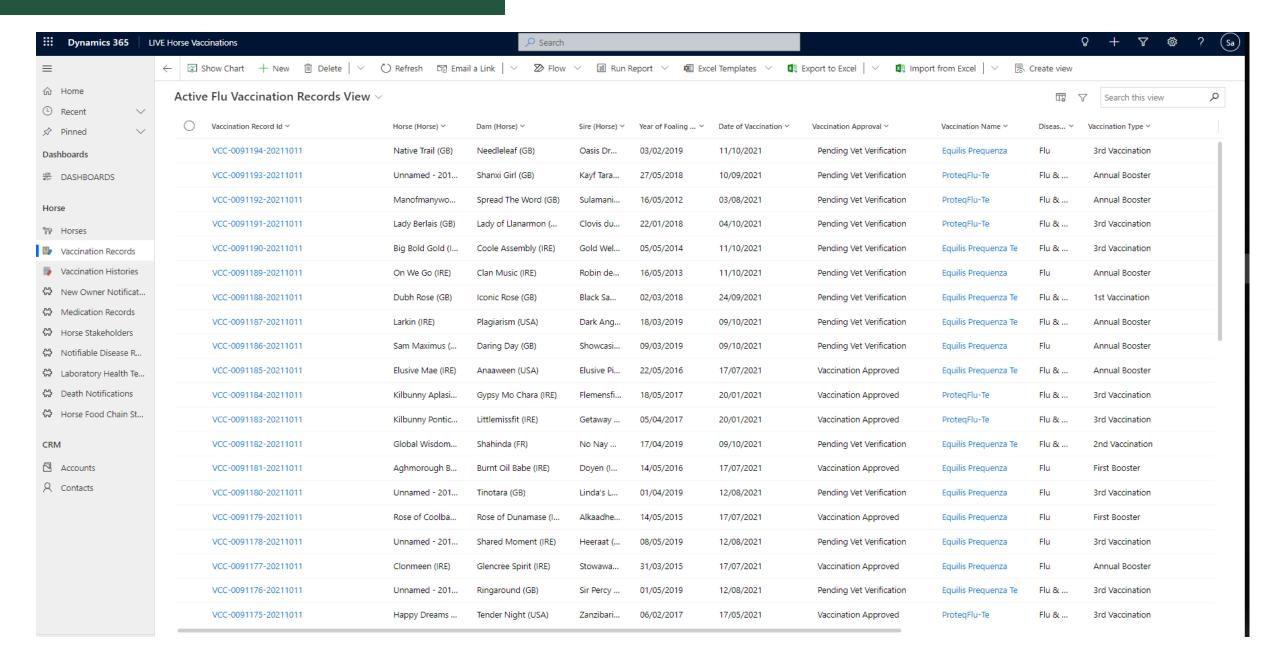




SYSTEM FUNCTIONALITY – BACK END



SYSTEM FUNCTIONALITY



Questions?

